Enhancing Agricultural Productivity and Environmental Quality through Soil Health

C. Wayne Honeycutt, Ph.D. President and CEO



SOIL HEALTH

— INSTITUTE



The Imperatives



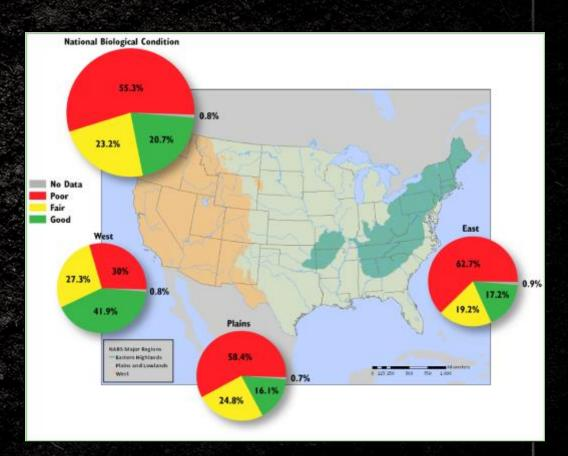
National Rivers & Streams Assessment

Biological condition:

- •Poor 55.3%
- •Fair 23.3%
- •Good 20.7%
- •Unknown 0.8%

Greatest stressors:

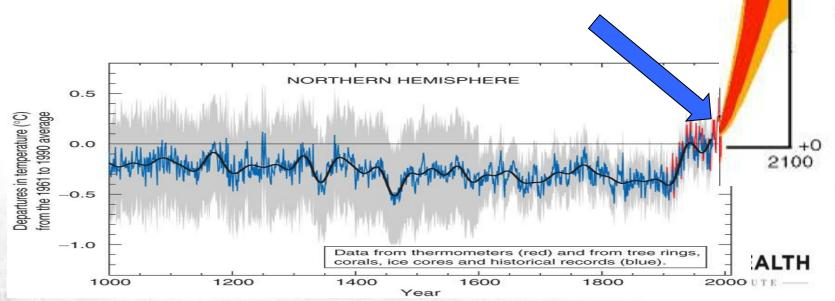
- Phosphorous
- Nitrogen
- Riparian cover and disturbance
- Streambed sediment
- Enterococci



Source: USEPA (2016)

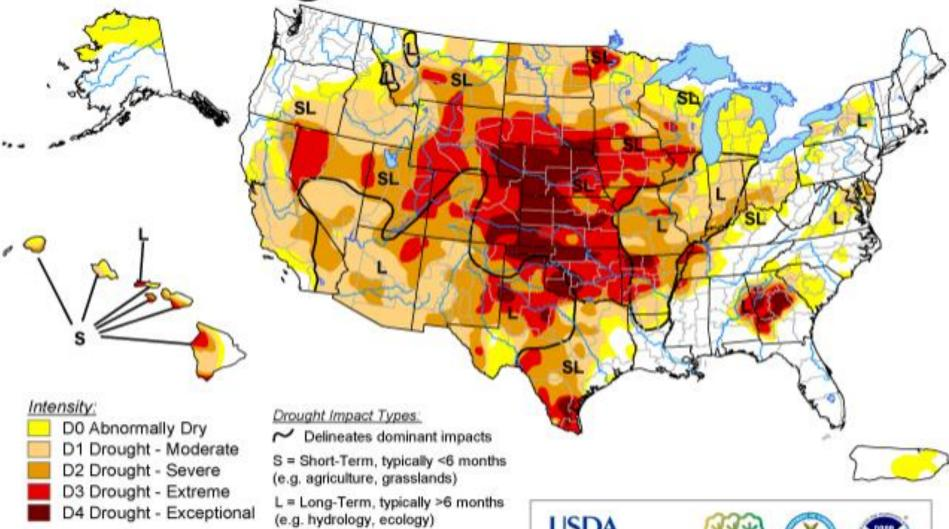


Increasing Temperature



U.S. Drought Monitor

September 25, 2012



The Drought Monitor focuses on broad-scale conditions. Local conditions may vary. See accompanying text summary for forecast statements.

http://droughtmonitor.unl.edu/



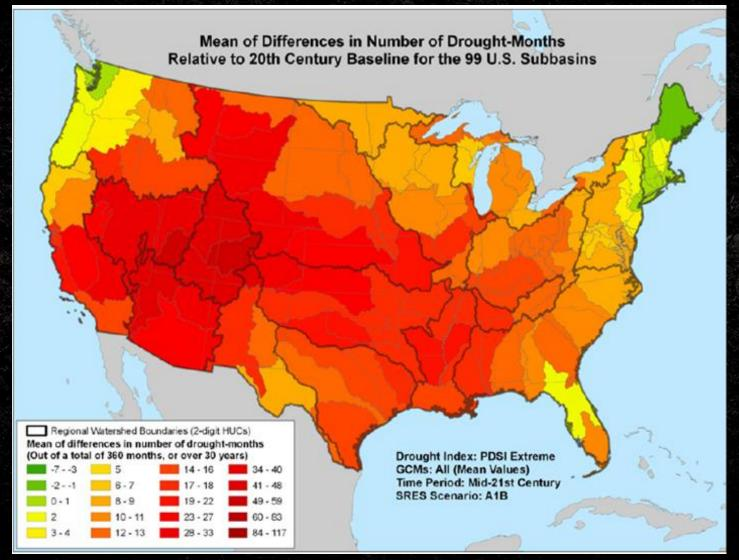






Released Thursday, September 27, 2012 Author: Anthony Artusa, NOAA/NWS/NCEP/CPC







The Opportunities





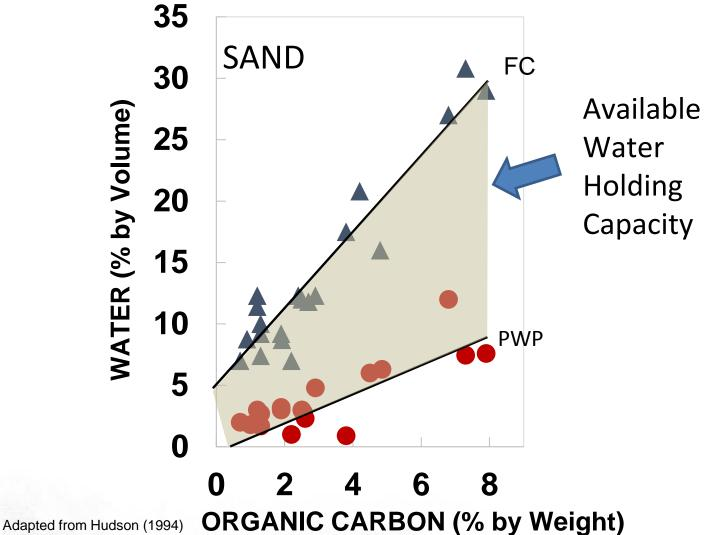
Key Soil Health Practice: No-Till





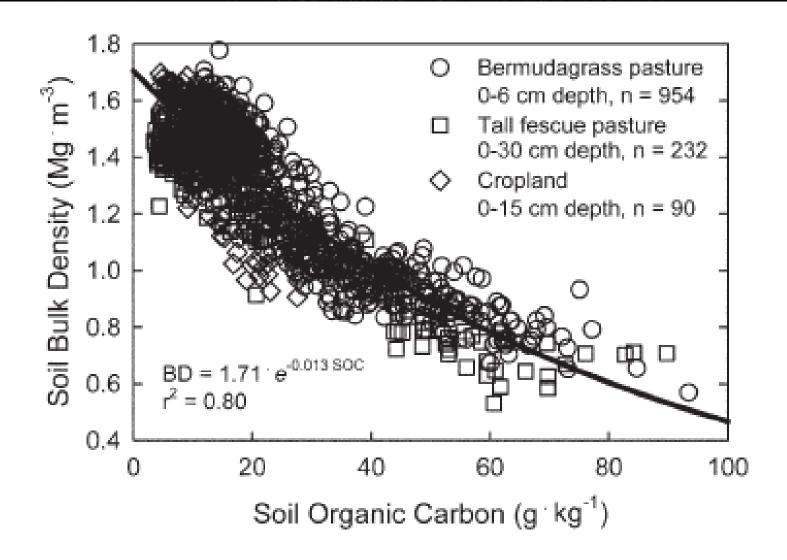
Soil Organic C (Mg/ha)

State	Years	Conventional Tillage	No Tillage
IA	15	60.3	71.1
IL	6	45.4	51.3
IN	11	60.0	73.0
KY	5	45.9	52.8



TIPL SOU





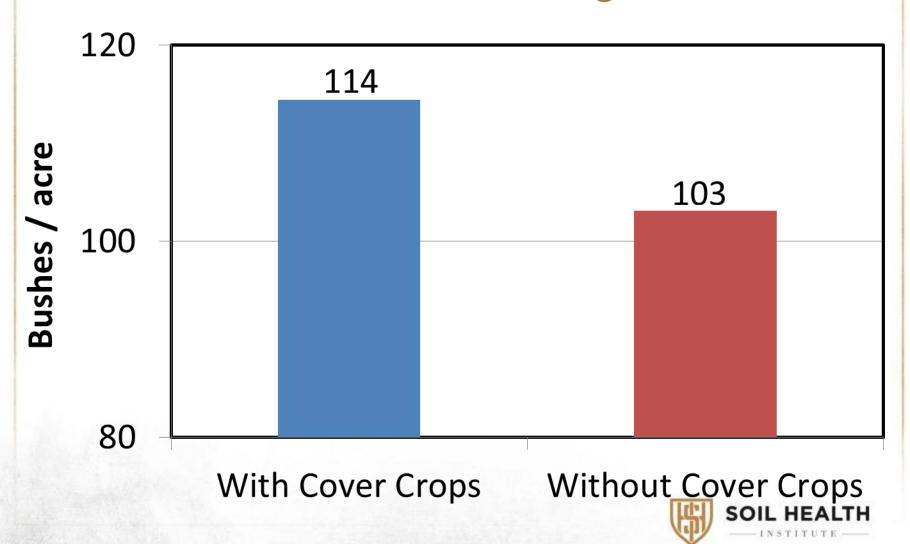


Key Soil Health Practice: Cover Crops





USDA-SARE, CTIC Survey 2012 Corn Yield Drought States



Tillage & Cover Crop Impacts On Water Infiltration Rate

	CORPORATE PROGRAMMENTS			
Location	Years	Tillage & Crop	Impact on Infiltration Rate	Reference
KS	15	NT Winter Wheat-Sorghum	182% Increase with Cover Crop	Blanco-Canqui et al. (2011)
MD	11	NT Corn	164-462% Increase with Cover Crop (different sites & years)	Steele et al. (2012)
KS	11	NT Wheat- Sorghum-Fallow	132-194% Increase with No-Till	Stone and Schlegel (2010)
Malawi	3	NT Corn	165% Increase in No-Till	TerAvest et al. (2015)



Infiltration – Brookings County, SD





Cover Crop Impacts on Nitrate Leaching

Location	Cover Crop	Reduction in Nitrate Leaching (%)	Reference
CA	Rye	65-70	Wyland et al. (1996)
DE	Rye	30	Ritter et al. (1998)
France	Ryegrass	63	Martinez and Guirard (1990)
IN	Winter Wheat (and reduced fertilizer)	61	Kladivko et al. (2004)
IA	Rye	61	Kaspar et al. (2007)
KY	Rye	94	McCracken et al. (1994)
KY	Hairy Vetch	48	McCracken et al. (1994)
MD	Rye	77	Staver and Brinsfield (1990)
MD	Rye	80	Staver and Brinsfield (1998)
MI	Rye	28-68	Rasse et al. (2000)
MN	Rye	13	Strock et al. (2004)









Initiated in 2013, Farm
Foundation, NFP and the
Noble Foundation initiated
the Soil Renaissance to
advance soil health and
make soil health the
cornerstone of land use
management decisions.



Convene the research community to advance soil health.



Incorporate soil health measures into standardized soil testing that is readily available, affordable, and commercially viable.



Quantify the effects of soil health on economic risks and returns.



Reawaken the public to the importance of soil health.



Mission

Safeguard and enhance the vitality and productivity of the soil through science-based research and advancement



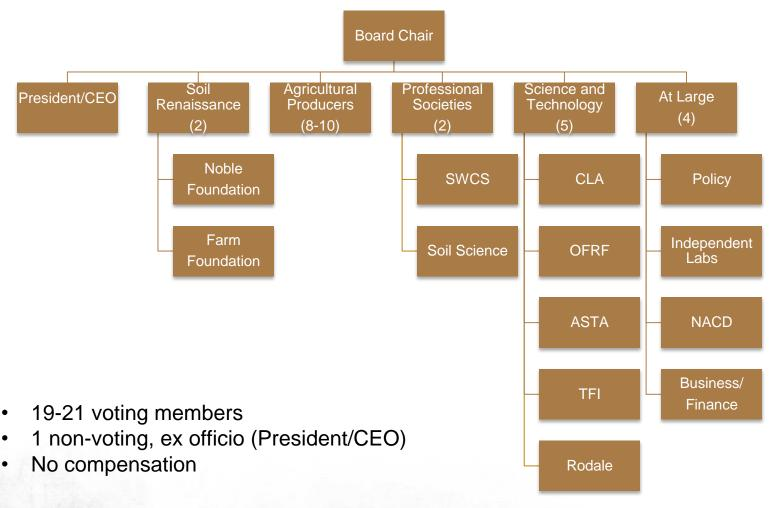
Guiding Principles

- Integrated Science Approach
- Science-based
- Partnership Driven
- Inclusive and representative
- Transparent and open sourced
- Communications at all levels
- Purposeful outcomes with measurable impacts
- Continuing evaluation and improvement

Note: These guiding principles were developed by the Soil Renaissance strategic development committee and adopted by all working groups.

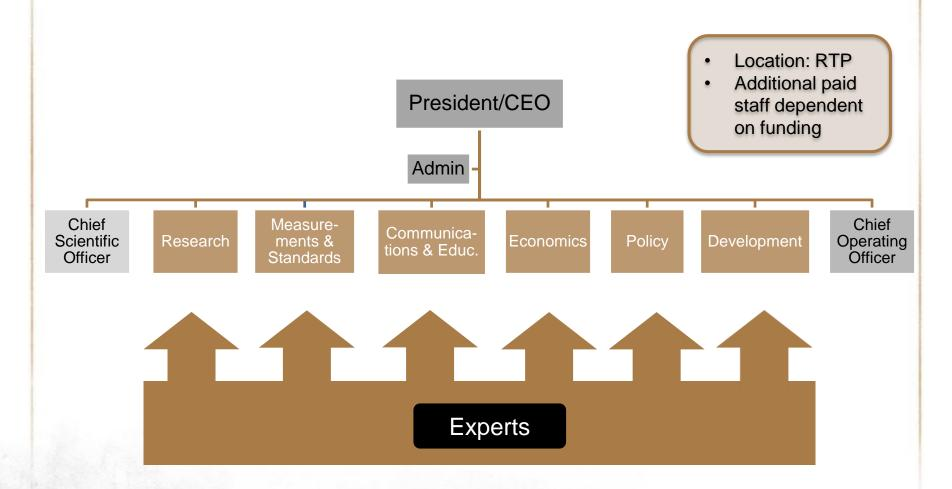


Governing Board





Operational Structure





Knowledge Generation

- 1. Enhance Productivity
- 2. Enhance Resilience
- 3. Quantify

Environmental Impacts

- 4. Biological Processes
- & Indicators

Measurements & Stds.

Economics

Commun. & Education

Policy

Development

Knowledge Adoption

- 1. Assess Current State
- 2. Assess Potential Impacts (to target)
- 3. Partner to Enhance Adoption & Quantify Impacts

Achieving Vision

Safeguard & Enhance
Vitality & Productivity
of Soils



Knowledge Generation (Research)

Enhance Productivity

- Establish Potential Targeted Levels of Key SH Properties Across U.S.
- Determine Land Mgmt. (e.g. C Input) Required to Achieve Targets

Enhance Resilience

 Quantify Rate of Change in Available Water Holding Capacity as a Function of Soil Properties, Management, Climate, C Input Properties

Quantify Environmental Impacts

- Predict Potential Reductions in Soil & Nutrient Loss, GHG Emissions, etc. Given Various Adoption Levels of SHMS
- Validate Predictions (e.g. EOF Studies Across Climates, Soils, Systems)

Biological Processes & Indicators

- Develop Fundamental Knowledge of Key Biological Processes, their Interactions, and Corresponding Indicators
- Integrate Knowledge of Microbiome / Phytobiome to Design, Explore,
 & Evaluate New Soil Health Management Systems



Measurements & Standards

- Identify Best Available Indicators
- Coordinate Design & Conduct of National Soil Health Assessment

Economics

- Quantify Impact on Profitability and Risk (Representative Systems, Climates, Inputs)
- Decision Support System

Communication & Education

- Transfer Technology to Farmers & Ranchers
- Serve as Central Hub for Research & Info (Research Landscape Tool)
- Expand SH Knowledge to Key Target Audiences

Policy

- Identify Policies Negatively Impacting SH and Changes Needed
- Identify Policies Positively Impacting SH and Changes to Enhance Benefits
- Provide Information

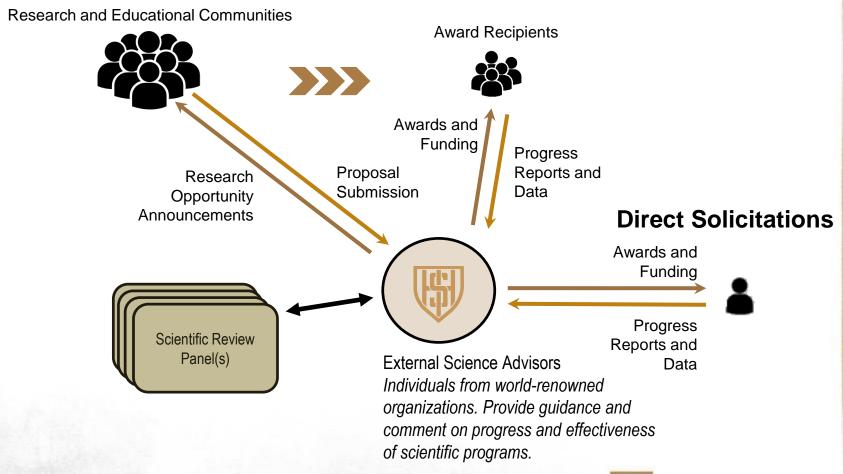
Development

Identify and Secure Funding to Assist in Achieving Institute Mission



Soil Health Research Awards

Open Solicitations

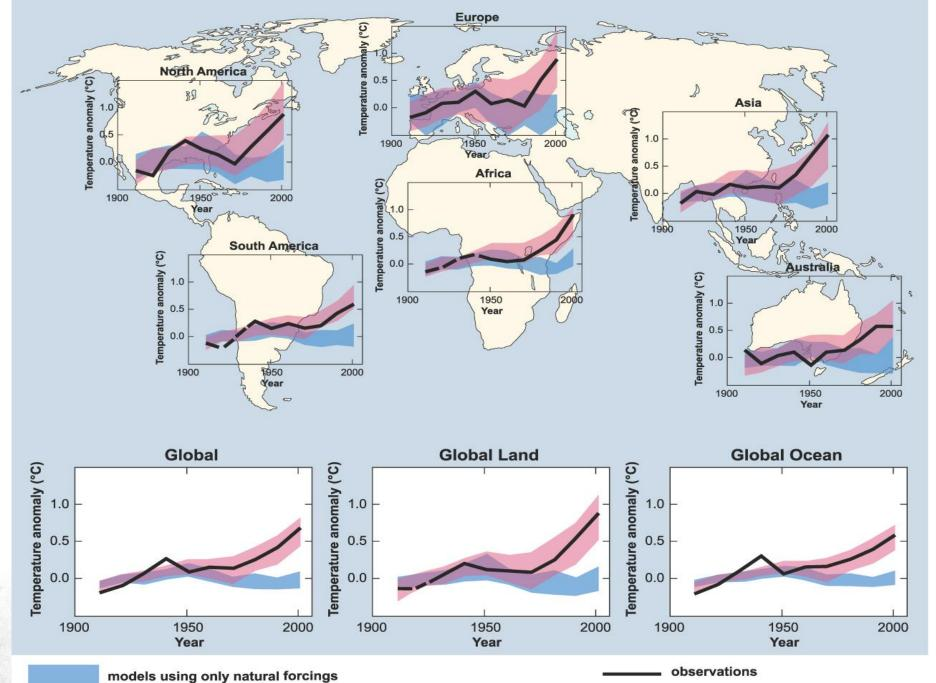


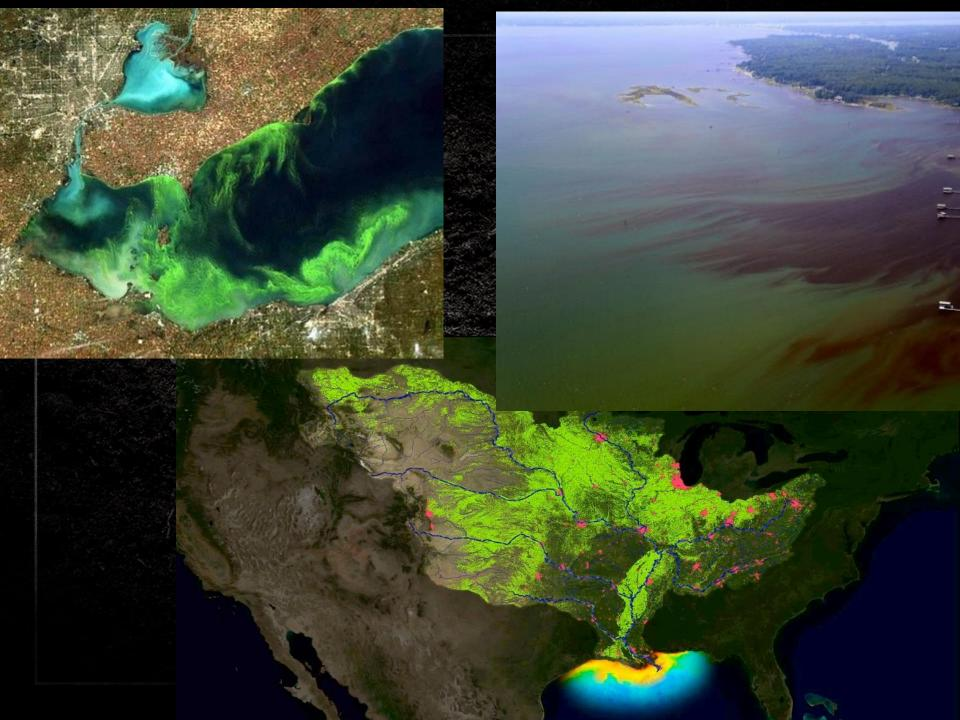
SOIL HEALTH

Thank you











- Identify gaps in soil health research
 - Priorities/solicitations determined by CSO (in consultation with the CEO) with External Science Advisors.
- Construct research road maps
 - Current research is not consolidated nor in useful user form.
 - Soil health roadmap is a jigsaw puzzle of many pieces.
- Rigorous protocol related to submission of proposals and assessment of outcomes
 - Research opportunities defined by continued Soil Renaissance convening hosted by the Soil Health Institute.



1. Increase Adoption of SH Mgmt. Systems

- Quantify impacts on profitability and economic risk.
- Quantify SOC vs. AWHC relationships across soils, climates, cropping systems. Develop Decision Support System for producers.

- 2. Target Adoption of SH Mgmt. Systems (Example: Water Quality)
 - Determine potential water quality improvements for given levels of SH mgmt. system adoption (modeling).
 - Ground-truth predictions with Edge-of-Field monitoring (Discovery Farms, LTARs,...)
 - From above, identify priority sub-watersheds



3. Quantify Adoption and Impact

- Assess current status of soil health in U.S.
- Assess current status of soil health practice adoption in U.S.
- Use above for establishing baseline for measuring future progress

